

# Connecting Asia with Renewables Asia Super Grid Concept

自然エネルギーでアジアをつなぐ アジアスーパーグリッド構想

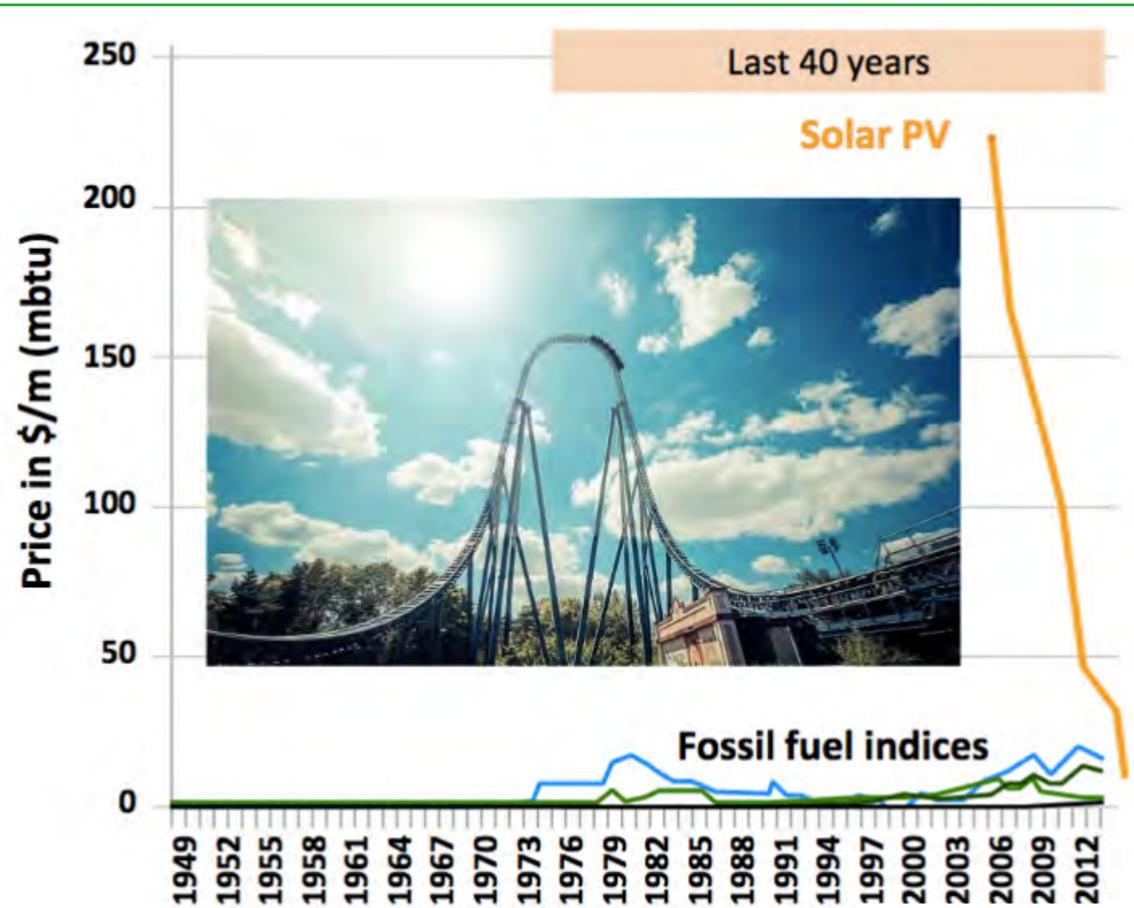
Mika Ohbayashi, Director, Renewable Energy Institute

大林ミカ 事業局長 自然エネルギー財団



- 1. Cost of renewables are declining
- 2. Cost of batteries are declining
- 3. HVDC are becoming cheap and expanding





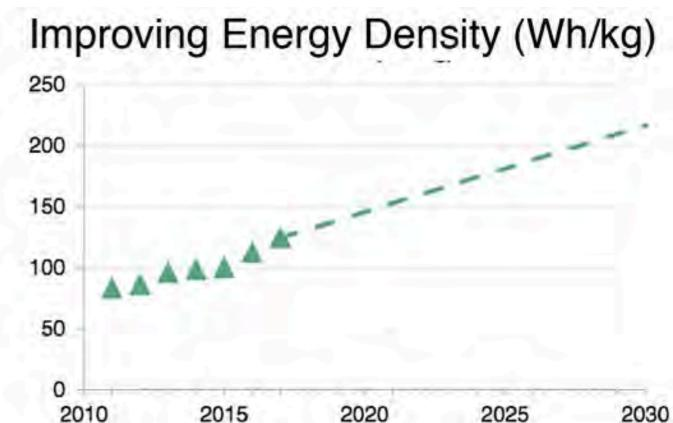


- 1. Cost of renewables are declining
- 2. Cost of batteries are declining
- 3. HVDC are becoming cheap and expanding



## Butteries only becoming better -prices and quality







- 1. Cost of renewables are declining
- 2. Cost of batteries are declining
- 3. HVDC are becoming cheap and expanding



**HVDC** transmission system expanding

#### [Since 1910s]

- 1915 Denmark-Sweden Interconnection
- 1920 Interconnection between France,
   Switzerland and Italia.

#### [After WWII]

- 1951 UCPTE among 8 countries.
  (West-Germany, France, Italy and others)
  1963
- NORDEL in Northern Europe
  UFIPTE by France, Spain and Portugal

#### [Currently]

The region is divided into four synchronous grids, Continental Europe, Nordic, UK, and Baltic, and they are connected asynchronously through direct current transmission, so that electricity trade can be conducted among them.

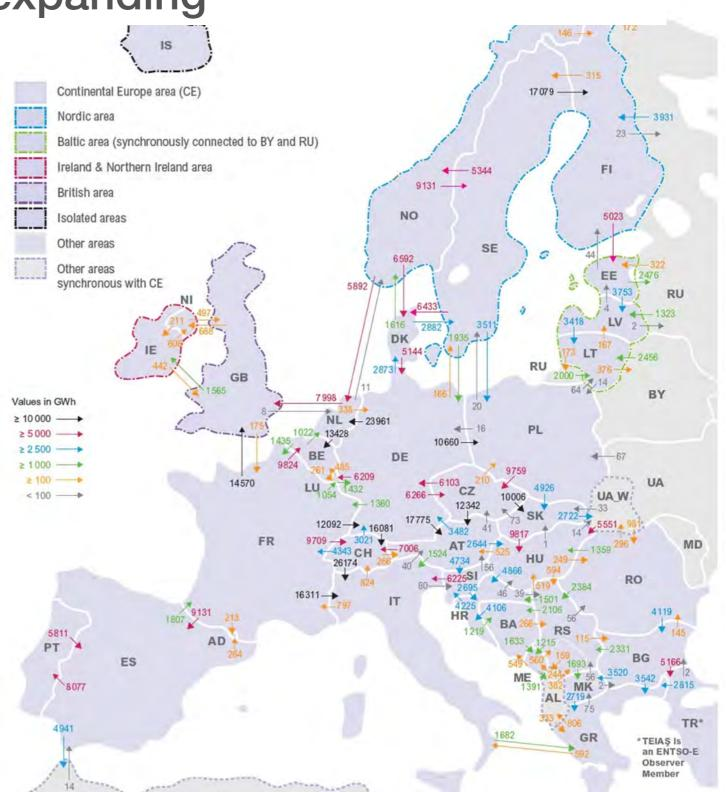


Figure 5 Power flows between countries in Europe (2015) Source: ENTSO-e, Statistical Factsheet 2015



## **HVDC** transmission system expanding

NO.	Project		Distance (km)	Strait, etc. (km)	Trans- mission method	Grid voltage (kV)	DC voltage (kV)	Transmission capacity (MW)	Came into operation in	Transformer	Transmission Iine cost	Total cost	¥10,000/ MW km reference)*
1	SAPEI	APEI Italy	435	420	line- Commutated	400	±500	1,000	2011	\$180m	€400m	€750m	20
2	BritNed	UK - Netherlands	259	250	line- Commutated	400 380	±450	1,000	2011	€220m	\$350m	€600m	26
3	Nemo Link	UK - Belgium	141	130	self- Commutated	400 380	±400	1,000	2019	-		€500m	40
4	Estlink 2	Estonia - Finland	171	145	line- Commutated	330 400	450	650	2014	€100m	\$180m	€320m	32
5	NorNed	Netherlands - Norway	583	580	line- Commutated	380 300	±450	700	2008	\$270m	€51m	€600m	17
6	Fenno- Skan 2	Sweden - Finland	196	194	line- Commutated	400	±500	800	2011	\$170m	€150m	€315m	23
7	Skagerak 4	Denmark - Norway	243	140	self- Commutated	400 300	±500	700	2014	\$180m	€87m	=	17
8	Nord.Link	Germany - Norway	623	516	self- Commutated	380 420	±525	1,400	2019	\$900m	€500m	€1.5- 2.0b	20~26

\*Converted at ¥114.0/€ and ¥103.8/\$ (forex rates on October 19)



## CHANGE IS RAPID, THAN WE EXPECT



## Easter Parades on Fifth Avenue in New York, 13 years apart

1900: where's the first car



1913: where's the last horse?



# 고마웠습니다

# Paradigm Shift in Energy - Peace for Asia





CONTACT: Mika Ohbayashi Renewable Energy Institute

e-mail: m.ohbayashi AT renwable-ei.org

address: 1-13-1, Nishi-Shimbashi, Minato-Ku, Tokyo 105-0003, JAPAN